
C1 Advanced (CAE) Cambridge English Exam: **A Comprehensive Guide to Success**



C1 or not C1? Coursebook: C1 Advanced (CAE) Cambridge English Exam (Cambridge English Exams

Book 3) by Cambridge Rory



Language : English File size : 296 KB Text-to-Speech : Enabled Screen Reader : Supported Enhanced typesetting: Enabled Print length : 179 pages Lending : Enabled



The C1 Advanced (CAE) Cambridge English Exam is a highly regarded English language proficiency test that assesses the ability of non-native speakers to use English effectively in academic and professional settings. It is one of the most widely recognized English language qualifications in the world, and it is accepted by universities, employers, and governments around the globe.

This comprehensive guide provides an overview of the C1 Advanced (CAE) exam, its structure, and tips for preparing and achieving success. Whether you are a student, a professional, or simply someone who wants to improve their English language skills, this guide will provide you with the information and guidance you need to succeed.

Exam Overview

The C1 Advanced (CAE) exam is a four-part exam that tests your skills in reading, writing, listening, and speaking. Each part of the exam is designed to assess a different aspect of your English language ability.

- Reading: The reading section consists of three long texts, each followed by a series of multiple-choice questions. The texts cover a variety of topics, including academic articles, news articles, and literary passages.
- Writing: The writing section consists of two tasks. The first task is a composition, in which you are asked to write an essay on a given topic. The second task is a letter or email, in which you are asked to write to someone in a specific context.
- Listening: The listening section consists of four recordings, each followed by a series of multiple-choice questions. The recordings cover a variety of topics, including lectures, conversations, and news reports.
- Speaking: The speaking section consists of four parts. The first part is an interview, in which you are asked to talk about yourself and your interests. The second part is a collaborative task, in which you are asked to work with another candidate to complete a task. The third part is a presentation, in which you are asked to give a presentation on a given topic. The fourth part is a discussion, in which you are asked to discuss a topic with another candidate.

The C1 Advanced (CAE) exam is a challenging exam, but it is also a fair and reliable assessment of your English language skills. With proper preparation, you can achieve success on the exam and demonstrate your English language proficiency to the world.

Exam Structure

The C1 Advanced (CAE) exam is a four-hour exam. The following table provides an overview of the exam structure:

Part	Task	Time
Reading	Three long texts with multiple-choice questions	1 hour 30 minutes
Writing	Composition and letter or email	1 hour 30 minutes
Listening	Four recordings with multiple-choice questions	40 minutes
Speaking	Interview, collaborative task, presentation, and discussion	15 minutes per part

The C1 Advanced (CAE) exam is offered on paper or computer. The computer-based exam is available in selected locations.

Preparing for the Exam

The best way to prepare for the C1 Advanced (CAE) exam is to practice using authentic English language materials. This means reading English-language newspapers, magazines, and books, watching English-language movies and TV shows, and listening to English-language music and podcasts.

In addition to practicing with authentic materials, you should also take practice exams to get a feel for the format of the exam and the types of

questions that you can expect. Practice exams are available online and in bookstores.

Finally, it is important to get feedback on your practice work from a qualified English language teacher. A teacher can help you identify your strengths and weaknesses and provide you with guidance on how to improve your skills.

Tips for Success


Here are some tips for success on the C1 Advanced (CAE) exam:

- Start preparing early. The C1 Advanced (CAE) exam is a challenging exam, so it is important to start preparing early. Give yourself plenty of time to practice and improve your skills.
- Use authentic materials. The best way to prepare for the C1 Advanced (CAE) exam is to practice using authentic English language materials. This means reading English-language newspapers, magazines, and books, watching English-language movies and TV shows, and listening to English-language music and podcasts.
- Take practice exams. Practice exams are a great way to get a feel for the format of the exam and the types of questions that you can expect. Practice exams are available online and in bookstores.
- Get feedback from a teacher. A qualified English language teacher can help you identify your strengths and weaknesses and provide you with guidance on how to improve your skills.
- On the day of the exam, stay calm and focused. Don't panic if you
 don't know the answer to a question. Just move on to the next

question and do your best.

The C1 Advanced (CAE) Cambridge English Exam is a challenging but rewarding exam. With proper preparation, you can achieve success on the exam and demonstrate your English language proficiency to the world.

We hope this guide has been helpful. If you have any questions, please don't hesitate to contact us. We are here to help you succeed on the C1 Advanced (CAE) exam.




C1 or not C1? Coursebook: C1 Advanced (CAE) **Cambridge English Exam (Cambridge English Exams**

Book 3) by Cambridge Rory

★ ★ ★ ★ 5 out of 5


Language : English File size : 296 KB Text-to-Speech : Enabled : Supported Screen Reader Enhanced typesetting: Enabled Print length : 179 pages Lending : Enabled





Prom and Party Etiquette: A Guide to Impeccable Behavior and Gracious Manners by Cindy Post Senning

Prom and other formal parties are momentous occasions that call for impeccable behavior and gracious manners. Embracing proper etiquette ensures a memorable and enjoyable...



The Semi-Famous: True Stories of Near Celebrity

The Case of the Almost Star John Doe was a talented actor with a promising career. He had starred in a few small roles in films and television shows, and he was on the verge of...